LUMEC by (signify

Urban

SleekVision

VBC Bollard

SleekVision outdoor urban bollards feature ClearGuide, a revolutionary, vertically-oriented light engine designed to reduce pixelation and glare.

Project:		
Location:		
Cat.No:		
Туре:		
Lamps:	Qty:	
Notes:		

Ordering guide

example: VBC-15L100NW-G1-5-120-DE25-PH7-GY3TX

Luminaire	LED Module	Board Gen	Optical System	Voltage	Driver Options ³	Bollard Options	Anchor Bolts	Bolt Circle	Finish
VBC		G1						23/4+	
VBC ¹ SleekVision Bollard	15L100NW ² 15L350NW 15L100WW ² 15L350WW	G1 Gen 1	3 ⁴ Type III 5 Type V	120 208 240 277	AST Adjustable Start Time CLO Constant Light Output DALI Digitally Adressable Lighting Interface Dynadimmer DCP Dimming Level determined by user Economy Profile DE25 DE50 DE75 Median Profile DM25 DM50 DM75 Safety Profile DS25 DS50 DS75 OTL Over The Life	CAGE Decorative Cage BC1 Decorative Base Cover MR ³ Motion Re- sponse 2@ 180 Degrees OVR Dynadimmer override function PH7 Button Eye Photo Cell SP2 Surge Pro- tection, 20KV 20KA 120-2777 HS ⁴ House Side Shield VPA Vandal proof hardware	3/8x12 4 Steel Anchor Bolts 3/8x12-G 4 Steel Anchor Bolts - Fully Galvanized	2 3/4+ Cross Pattern	BE2TX Textured Midnight Blue BE6TX Textured Ocean Blue BE8TX Textured Royal Blue BG2TX Textured Sandstone BKTX Textured Black BRTX Textured Black BRTX Textured Black BRTX Textured Black GN4TX Textured Black GN4TX Textured Black GN5TX Textured Dark Forest Green GNTX Textured Dark Forest Green GR Gray Sandtex GY3TX Textured Medium Grey RD2TX Textured Burgundy RD4TX Textured Scarlet TS Hammertone Gold WHTX Textured White

1. Luminaire always shipped with a dimmable 0-10V driver

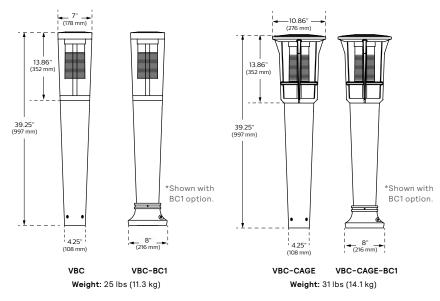
2. 0-10 volt and all driver options not available.
3. MR Not available with Driver nor OVR Options.

4. House Side Shield only available with Type 3.



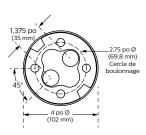
Urban Luminaire

Dimensions



Bolt Circle Pattern

Standard



Driver Option Details

Ordering Code	Scenario	Dimming Time	Dimming Level
DS25	Safety	4 hours	25% power dimming
DS50	Safety	4 hours	50% power dimming
DS75	Safety	4 hours	75% power dimming
DM25	Median	6 hours	25% power dimming
DM50	Median	6 hours	50% power dimming
DM75	Median	6 hours	75% power dimming
DE25	Economy	8 hours	25% power dimming
DE50	Economy	8 hours	50% power dimming
DE75	Economy	8 hours	75% power dimming
DCP	Programmable	Determined by user	Determined by user

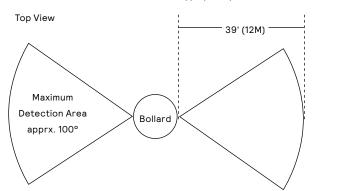
- **CLO:** Pre-set driver to manage the lumen depreciation by adjusting the power given to the LEDs offering the same lighting intensity during the entire lifespan of the LED module.
- **AST:** Pre-set driver for progressive start-up of the LED module(s) to optimize energy management and enhance visual comfort at start-up.
- OTL: Pre-set driver to signal end of life of the LED module(s) for better fixture management.

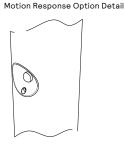
DALI: Pre-set driver compatible with the DALI control system.

Urban Luminaire

Motion Response Details

PIR Sensors are able to detect motion in the appropriate patterns shown below



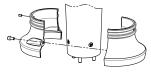


MR

Note: Motion Sensors rely on special zonal crossings to detect motion. It is possible for a person to directly approach the bollard motion sensor without crossing between zones until 15' from the motion sensor. The actual motion detection distance may vary based on specific application characteristics.

Bollard Options Details

BC1 Decorative Base Cover





нs





Predicted Lumen Depreciation Data

 $\label{eq:predicted performance derived from LED manufacturer's data and engineering design estimates, based on IESNA LM-80 methodology. \\ Actual experience may vary due to field application conditions. \\ L_{70} is the predicted time when LED performance depreciates to 70% of initial lumen output. \\ Calculated per IESNA TM21-11. Published L_{70} hours limited to 6 times actual LED test hours \\ \end{array}$

Ambient Temperature °C	Driver mA	Calculated L ₇₀ Hours	L ₇₀ per TM-21	Lumen Maintenance % at 60,000 hrs
25°C	up to 350 mA	>100,000 hours	>60,000 hours	>96%

Urban Luminaire

LED light engine technical information for SleekVision Bollard (VBC)

CCT = 4000K nominal (3985K +/- 275K), CRI = 70, System (LED + driver) rated life = 100,000 hrs1

LED Typical		Typical system			Typical S Current				LED current	HID ³ equiv-	Luminaire Efficacy	BUG
Module	lumens (W) ²	wattage (W)²	120V	208V	240V	277V	347V	480V	(mA)	alent	Rating (Lm/W)	rating
VBC-15L100NW-G1-3	548	7	0.06	0.05	0.06	0.06	NA	NA	100	35W	78	B0-U2-G1
VBC-15L100NW-G1-5	582	6	0.06	0.05	0.06	0.06	NA	NA	100	35W	97	B1-U2-G1
VBC-15L350NW-G1-3	1732	18	0.16	0.10	0.09	0.09	0.06	0.06	350	70W	96	B1-U3-G1
VBC-15L350NW-G1-5	1915	18	0.16	0.10	0.09	0.09	0.06	0.06	350	70W	106	B1-U3-G1

CCT = 3000K nominal (3045K +/- 175K), CRI = 70, System (LED + driver) rated life = 100,000 hrs1

Typical **		Typical system			ypical S Current				LED current	HID ³ equiv-	Luminaire Efficacy	BUG
Module	lumens	wattage (W)²	120V	208V	240V	277V	347V	480V	(mA)	alent	Rating (Lm/W)	rating
VBC-15L100WW-G1-3	466	7	0.06	0.05	0.06	0.06	NA	NA	100	35W	67	B0-U2-G1
VBC-15L100WW-G1-5	497	6	0.06	0.05	0.06	0.06	NA	NA	100	35W	83	B1-U2-G1
VBC-15L350WW-G1-3	1474	18	0.16	0.10	0.09	0.09	0.06	0.06	350	70W	82	B1-U3-G1
VBC-15L350WW-G1-5	1629	18	0.16	0.10	0.09	0.09	0.06	0.06	350	70W	91	B1-U3-G1

LED light engine technical information for SleekVision Bollard (VBC) with Cage option

CCT = 4000K nominal (3985K +/- 275K), CRI = 70, System (LED + driver) rated life = 100,000 hrs1

LED Module	Typical delivered	Typical system wattage			ypical Curren				LED current	HID ³ equiv- alent	Luminaire Efficacy Rating	BUG
Module	lumens	(W) ²	120V	208V	240V	277V	347V	480V	(mA)	dione	(Lm/W)	BUG rating B0-U2-G1 B0-U2-G1 B1-U3-G1
VBC-15L100NW-G1-3-Cage	397	7	0.06	0.05	0.06	0.06	NA	NA	100	35W	57	B0-U2-G1
VBC-15L100NW-G1-5-Cage	470	6	0.06	0.05	0.06	0.06	NA	NA	100	35W	78	B0-U2-G1
VBC-15L350NW-G1-3-Cage	1256	18	0.16	0.10	0.09	0.09	0.06	0.06	350	70W	70	B1-U3-G1
VBC-15L350NW-G1-5-Cage	1544	18	0.16	0.10	0.09	0.09	0.06	0.06	350	70W	86	B1-U2-G1

CCT = 3000K nominal (3045K +/- 175K) CRI = 70, System (LED + driver) rated life = 100,000 hrs1

LED	Typical delivered	Typical system			ypical Curren				LED current	HID ³ equiv-	Luminaire Efficacy	BUG
Module	lumens	120V	208V	240V	277V	347V	480V	(mA)	alent	Rating (Lm/W)	rating	
VBC-15L100WW-G1-3-Cage	338	7	0.06	0.05	0.06	0.06	NA	NA	100	35W	48	B0-U2-G1
VBC-15L100WW-G1-5-Cage	400	6	0.06	0.05	0.06	0.06	NA	NA	100	35W	67	B0-U2-G1
VBC-15L350WW-G1-3-Cage	1068	18	0.16	0.10	0.09	0.09	0.06	0.06	350	70W	59	B0-U3-G1
VBC-15L350WW-G1-5-Cage	1314	18	0.16	0.10	0.09	0.09	0.06	0.06	350	70W	73	B1-U2-G1

1. L70 = 70,000 hrs (at ambient temperature = 25°C)

2. System wattage includes the lamp and the LED driver

Note : Due to rapid and continuous advances in LED technology, LED luminaire data is subject to change without notice and at the discretion of Signify.

3. Equivalence should always be confirmed by a photometric layout

Urban Luminaire

Specifications

Hood

Built-in the heat sink shall be made from cast aluminum 356 optimizing the LEDs efficiency and life. Product does not use any cooling device with moving parts (only passive cooling device). Hood and globe held together with the help of central tubing.

Cage (optional)

In a round shape with 4 arms, this cage is a one piece cast 356 Aluminum alloy 0.250 (6.4mm) minimum thickness, mechanically assembled to the base.

Light Engine

ClearGuide technology, use of a light guide to create a clear transparent visual appearance during the day while achieving comfortable uniform light at night. Composed of 4 main components: Heat Sink / LED Module / Optical System / Driver Electrical components are RoHS compliant, LEDs tested by ISO 17025 2005 accredited lab in accordance with IESNA LM 80 guidelines in compliance with EPA ENERGY STAR, extrapolations in accordance with IESNA TM 21. Metal core board ensures greater heat transfer and longer lifespan.

Globe

Made of one-piece seamless injection-molded clear polycarbonate. The globe is assembled between the hood and the cage or collar and is rated IP66. Tested in accordance with CEI 62262 standard, globe is rated IK10.

LED Module

Composed of 15 high performance white LEDs. Color temperature as per ANSI bin Neutral White, 3000 Kelvin nominal (3045K +/ 175K) or 4000 Kelvin nominal (3985K +/ 275K), CRI 70 Min. 75 Typical.

Optical System

ClearGuide technology (3-5), IES type III-V (asymmetrical-symmetrical). Composed of high performance optical grade molded PMMA (polymethyl methacrylate) acrylic light guide with precision rings provides superior optical control to achieve desired distribution optimized to get maximum spacing and target lumens. Use of ClearGuide technology optics for optimal light distribution without direct view of the LED's. This system provides glare control, visual comfort, facial recognition for safety and create light designed for vertical uniform illumination to the environment. Performance shall be tested per LM 63, LM 79 and TM 15 (IESNA) certifying its photometric performance. Street side indicated

Driver

High power factor >90%. Electronic driver, operating range 50/60 Hz. Auto adjusting universal voltage input from 120 to 277 VAC rated for both application line to line or line to neutral, Class I, THD <20%. Maximum ambient operating temperature from 40F(40C) to 130F(55C) degrees. Certified in compliance to UL1310 cULus requirement. Dry and damp location. Values based on 120 volt. Driver comes with dimming compatible 0-10 volts. **Driver with MR:** High power factor >90%. Electronic driver, operating range 50/60 Hz. Auto adjusting universal voltage input from 120 to 277 VAC rated for both application line to line or line to neutral, Class II, THD <20%. Maximum ambient operating temperature from 40F(40C) to 130F(55C) degrees. Certified in compliance to UL1310 cULus requirement. Dry and damp location. Values based on 120 volt. Driver comes with dimming compatible 0 10 volts.

The current supplying the LEDs will be reduced by the driver if the driver experiences internal overheating as a protection to the LEDs and the electrical components. Output is protected from short circuits, voltage overload and current overload. Automatic recovery after correction. Standard built in driver surge protection of 2.5kV (min).

Surge Protection

Surge protector tested in accordance with ANSI/IEEE C62.45 per ANSI/IEEE C62.41.2 Scenario I Category C High Exposure 10kV/10kA waveforms for Line Ground, Line Neutral and Neutral Ground, and in accordance with U.S. DOE (Department of Energy) MSSLC (Municipal Solid State Street Lighting Consortium) model specification for LED roadway luminaires electrical immunity requirements for High Test Level 10kV / 10kA.

SP2 Option: Integral surge protector tested in accordance with ANSI/IEEE C62.45 per ANSI/IEEE C62.41.2 Scenario I Category C High Exposure with elevated 20kV/20kA waveforms for Line-Ground, Line-Neutral and Neutral-Ground, and in accordance with U.S. DOE (Department of Energy) MSSLC (Municipal Solid-State Street Lighting Consortium) model specification for LED roadway luminaires electrical immunity requirements for High Test Level 10kV / 10kA.

Access-Mechanism

Two integrated captive screws offers access to the inside of the base by pulling up the bollard's entire top. This system includes a secured blocking device holding screws in locking position.

Base

Made of cast aluminum 356, mechanically assembled to the anchor plate.

Base Cover

BC1: Optional two piece round base cover made from cast 356 aluminum, mechanically fastened to the base.

Bollard Options

PH7: Button type photocell. Connection done on site by others.

MR: Motion Response includes two (2) Panasonic EKMB1203112 Passive Infrared (PIR) sensors to detect motion. When motion is not detected for a 5 minute period, bollard automatically dim to 20% power and light, gradually over a 2 minute period. Once Motion is detected, bollard immediately ramp to full power and light output until motion is not detected for a 5 minute period. See end of document for more information on Motion Response. SP2: Integral surge protector tested in accordance with ANSI/IEEE C62.45 per ANSI/IEEE C62.41.2 Scenario I Category C High Exposure with elevated 20kV/20kA waveforms for Line-Ground, Line-Neutral and Neutral-Ground, and in accordance with U.S. DOE (Department of Energy) MSSLC (Municipal Solid-State Street Lighting Consortium) model specification for LED roadway luminaires electrical immunity requirements for High Test Level 10kV / 10kA.

Luminaire Useful Life

Refer to IES files for energy consumption and delivered lumens for each option. Based on ISTMT in situ thermal testing in accordance with UL1598 and UL3750, System Reliability Tool, Advance data and Lumileds LM-80/TM-21 data, expected to reach 100,000 + hours with >L70 lumen maintenance @ 25°C. Luminaire Useful Life accounts for LED lumen maintenance AND all of these additional factors including: LED life, driver life, PCB substrate, solder joints, on/off cycles, burning hours and corrosion. Entire luminaire is rated for operation in ambient temperature of -40° C / -40° F up to $+35^{\circ}$ C / $+95^{\circ}$ F

LED products manufacturing standard

The electronic components sensitive to electrostatic discharge (ESD) such as light emitting diodes (LEDs) are assembled in compliance with IEC61340 5 1 and ANSI/ ESD S20.20 standards so as to eliminate ESD events that could decrease the useful life of the product.

Quality Control

The manufacturer must provide a written confirmation of its ISO 9001 2008 and ISO 14001 2004 International Quality Standards Certification.

Hardware

All exposed screws shall be complete with Ceramic primer-seal basecoat to reduce seizing of the parts and offers a high resistance to corrosion. All seals and sealing devices are made and/or lined with EPDM and/or silicone and/or rubber.

Finish

In accordance with the AAMA 2603 standard. Application of polyester powder coat paint (4 mils/100 microns) with ± 1 mils/24 microns of tolerance. The Thermosetting resins provides a discoloration resistant finish in accordance with the ASTM D2244 standard, as well as luster retention in keeping with the ASTM D523 standard and humidity proof in accordance with the ASTM D2247 standard.

The surface treatment achieves a minimum of 2000 hours for salt spray resistant finish in accordance with testing performed and per ASTM B117 standard.

SleekVision

Light Column

LED (VCC06)

Telephone 800-668-9008

Certifications and Compliance

CSA, cULus Listed for Canada and USA.

Related Families





SleekVision Post Top LED (VBC) SleekVision Light Column LED (VCC10)

Signify

© 2022 Signify Holding. All rights reserved. The information provided herein is subject to change, without notice. Signify does not give any representation or warranty as to the accuracy or completeness of the information included herein and shall not be liable for any action in reliance thereon. The information presented in this document is not intended as any commercial offer and does not form part of any quotation or contract, unless otherwise agreed by Signify. Signify North America Corporation 400 Crossing Blvd, Suite 600 Bridgewater, NJ 08807 Telephone 855-486-2216

Il trademarks are owned by Signify Holding or their respective owne