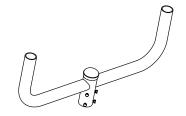


by (Signify

Poles & Brackets

Site & Area Brackets

SBRKT Steel Brackets



Gardco offers a range of brackets suited to compliment our outdoor luminaires.

| Project: | |
|-----------|--|
| Location: | |
| Cat.No: | |
| Type: | |
| Qty: | |
| Notes: | |

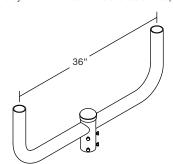
Ordering Guide

example: SBRKT-RBH-L2-36-T2D4L-BZ

| Bracket Material SBRKT | Bracket Type RBH | Configuration and Spacing (in inches) | Mounting (to pole) T2D4L | Finish (gloss) |
|-------------------------|--------------------|---|-----------------------------------|--|
| SBRKT Steel Bracket | RBH Round Bullhorn | L2-36 Twin Linear L3-30 Triple Linear L4-30 Quad Linear S3-24 Triple Spider S4-24 Quad Spider | T2D4L 2-3/8" OD x 4" Length Tenon | BZ Bronze BK Black WH White MG Medium Grey DG Dark Grey* GV Galvanized |

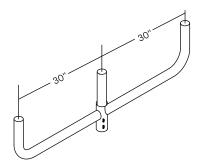
 $Brackets\ are\ manufactured\ using\ 2"\ pipe,\ resulting\ in\ luminaire\ mounts\ equal\ to\ 2-3/8"\ OD\ x\ minimum\ 4"\ length\ tenons.$

 $[\]mbox{^{\star}}\mbox{ Dark Grey finish}$ is similar to Bronze on these bracket products.



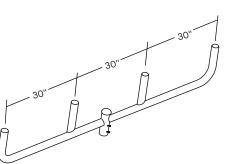
Twin Linear (L2-36)

| Bracket Weight (lbs.) | 20 |
|---------------------------|-----|
| Bracket EPA | 1.1 |
| Max Load per Tenon (lbs.) | 85 |
| Max EPA Load per Tenon | 7.5 |
| | |



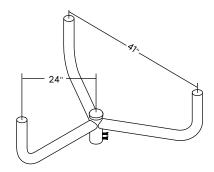
Triple Linear (L3-30)

| Bracket Weight (lbs.) | 31 |
|---------------------------|-----|
| Bracket EPA | 1.8 |
| Max Load per Tenon (lbs.) | 85 |
| Max EPA Load per Tenon | 7.5 |
| | |



Quad Linear (L4-30)

| Bracket Weight (lbs.) | 44 |
|---------------------------|-----|
| Bracket EPA | 2.5 |
| Max Load per Tenon (lbs.) | 85 |
| Max EPA Load per Tenon | 7.5 |



Quad Spider (S4-24)

Triple Spider (S3-24)

Bracket Weight (lbs.)

Bracket EPA

Max Load per Tenon (lbs.) Max EPA Load per Tenon 1.9

| 34 | 1" | Quad Spide |
|----|-----|--|
| | 24" | Bracket Weigh Bracket EPA Max Load per Max EPA Load |
| | | |

| Bracket Weight (lbs.) | 43 |
|---------------------------|-----|
| Bracket EPA | 2.5 |
| Max Load per Tenon (lbs.) | 85 |
| Max EPA Load per Tenon | 7.5 |

Site & Area

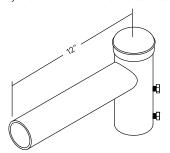
Ordering Guide

example: SBRKT-SPK-L2-12-T2D4L-BK

| SBRKT | Bracket Type SPK | Configuration and Spacing (in inches) | Mounting (to pole) T2D4L | Finish (gloss) |
|---------------------|------------------|--|--|--|
| SBRKT Steel Bracket | SPK Spoke | L1-12 Single L2-12 Twin Linear 2@90-12 Twin @ 90 3@90-12 Triple @ 90 S3-12 Triple Spider S4-12 Quad Spider | T2D4L 2-3/8" OD x 4" Length Tenon | BZ Bronze BK Black WH White MG Medium Grey DG Dark Grey* GV Galvanized |

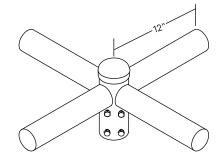
Brackets are manufactured using 2" pipe, resulting in luminaire mounts equal to 2-3/8" OD x minimum 4" length tenons...

* Dark Grey finish is similar to Bronze on these bracket products.



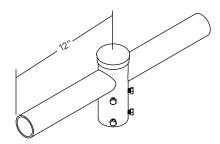
Single (L1-12)

| Bracket Weight (lbs.) | 7 |
|---------------------------|------|
| Bracket EPA | 0.42 |
| Max Load per Tenon (lbs.) | 85 |
| Max EPA Load per Tenon | 8 |
| | |



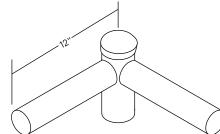
Quad Spider (S4-12)

| Bracket Weight (lbs.) | |
|---------------------------|-----|
| Bracket EPA | 1.1 |
| Max Load per Tenon (lbs.) | 85 |
| Max EPA Load per Tenon | |
| | |



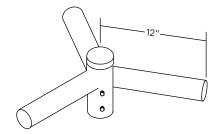
Twin Linear (L2-12)

| Bracket Weight (lbs.) | 11 |
|---------------------------|-----|
| Bracket EPA | 0.6 |
| Max Load per Tenon (lbs.) | 85 |
| Max EPA Load per Tenon | 8 |
| | |



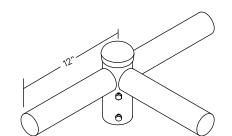
Twin @ 90 (2@90-12)

| Bracket Weight (lbs.) | 11 |
|---------------------------|-----|
| Bracket EPA | 0.6 |
| Max Load per Tenon (lbs.) | 85 |
| Max EPA Load per Tenon | 8 |



Triple Spider (S3-12)

| 15 |
|-----|
| 0.8 |
| 85 |
| 8 |
| |



Triple @ 90 (3@90-12)

| Bracket Weight (lbs.) | 15 |
|---------------------------|-----|
| Bracket EPA | 0.8 |
| Max Load per Tenon (lbs.) | 85 |
| Max EPA Load per Tenon | 8 |
| | |

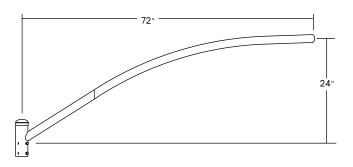
Site & Area

Ordering Guide

example: SBRKT-UPS-L2-72/24-T2D4L-BZ

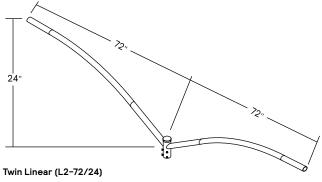
| Bracket Material SBRKT | Bracket Type UPS | Configuration and Spacing (in inches) | Mounting (to pole) T2D4L | Finish (gloss) | |
|------------------------|------------------|---|-----------------------------------|--|--|
| SBRKT Steel Bracket | UPS Upsweep | L1-72/24 Single L2-72/24 Twin Linear S3-72/24 Triple Spider S4-48/24 Quad Spider | T2D4L 2-3/8" OD x 4" Length Tenon | BZ Bronze BK Black WH White MG Medium Grey DG Dark Grey* GV Galvanized | |

Brackets are manufactured using 2" pipe, resulting in luminaire mounts equal to 2-3/8" OD x minimum 4" length tenons.

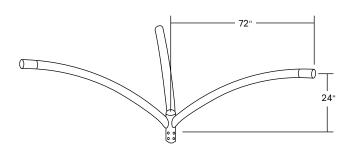


Single (L1-72/24)

| Bracket Weight (lbs.) | 28 |
|---------------------------|------|
| Bracket EPA | 1.63 |
| Max Load per Tenon (lbs.) | 45 |
| Max EPA Load per Tenon | 3.1 |

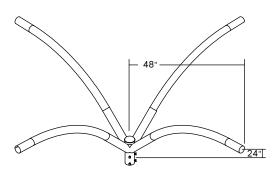


| Bracket Weight (lbs.) | 52 |
|---------------------------|-----|
| Bracket EPA | 3.1 |
| Max Load per Tenon (lbs.) | 45 |
| Max EPA Load per Tenon | 3.1 |



Triple Spider (S3-72/24)

| 3 |
|---|
| |
| |
| |



Quad Spider (S4-48/24)

| Bracket Weight (lbs.) | 71 |
|---------------------------|-----|
| Bracket EPA | 4.2 |
| Max Load per Tenon (lbs.) | 60 |
| Max EPA Load per Tenon | 6.3 |

^{*} Dark Grey finish is similar to Bronze on these bracket products.

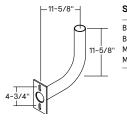
Site & Area

Ordering Guide example: SBRKT-RA-L2-30-WA-MG

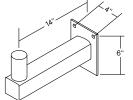
| Bracket Material SBRKT | Bracket Type | Configuration and Spacing (in inches) | | Mounting (to pole or structure) | | Finish (gloss) | |
|------------------------|--|---|------------|---------------------------------------|----------------------------|---|--|
| SBRKT Steel Bracket | RA Right Angle | L1-12/13 Single L1-14 Single L1-12/13 Single L2-30 Twin L | SQ4 WA | 4" (or larger) Square Pole Wall Mount | BZ BK WH MG DG | Bronze Black White Medium Grey Dark Grey* | |
| | RAH Right Angle Heavy L1-8.5/8 Single L1-14/8 Single | WA | Wall Mount | GV | Galvanized | | |

Brackets are manufactured using 2" pipe, resulting in luminaire mounts equal to 2-3/8" OD x minimum 4" length tenons.


- * Dark Grey finish is similar to Bronze on these bracket products.
- **Mounting plate dimensions for these brackets show the center-to-center of the fastener drillings.



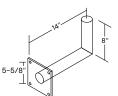
Single (RA-L1-12/13-SQ4) Bracket Weight (lbs.) 10 Bracket EPA 1.5 Max Load per Tenon (lbs.) 85 Max EPA Load per Tenon 8



Single (RA-L1-14-WA)

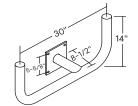






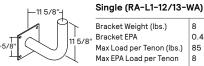
Single (RAH-L1-14/8-WA)

| Bracket Weight (lbs.) | 12 |
|---------------------------|-----|
| Bracket EPA | 0.4 |
| Max Load per Tenon (lbs.) | 85 |
| Max EPA Load per Tenon | 8 |
| | |



Twin Linear (RA-L2-30-WA)





Max EPA Load per Tenon

0.3

85

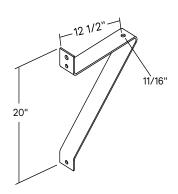
| Bracket Weight (lbs.) | 8 |
|---------------------------|-----|
| Bracket EPA | 0.4 |
| Max Load per Tenon (lbs.) | 85 |
| Max EPA Load per Tenon | 8 |

Ordering Guide

example: SBRKT-SAB-L1-4-WA-WH

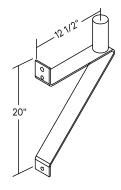
| Bracket Material SBRKT | Bracket Type | Configuration and Spacing (in inches) | | Mounting (to structure) | | Finish (gloss) | |
|-------------------------|----------------|---------------------------------------|---|-------------------------|------------|----------------------------------|---|
| SBRKT Steel Bracket | SAB Side Angle | NA-4 L1-4 | Flat with 11/16" Drilled Hole Single Tenon | WA | Wall Mount | BZ BK WH MG DG GV | Bronze Black White Medium Grey Dark Grey* Galvanized |

^{*} Dark Grey finish is similar to Bronze on these bracket products.



Flat (NA-4)

| Bracket Weight (lbs.) | 9 |
|---------------------------|-----|
| Bracket EPA | 0.5 |
| Max Load per Tenon (lbs.) | 85 |
| Max EPA Load per Tenon | 8 |
| | |



Single Tenon (L1-4)

| | _ |
|---------------------------|-----|
| Bracket Weight (lbs.) | 10 |
| Bracket EPA | 0.6 |
| Max Load per Tenon (lbs.) | 85 |
| Max EPA Load per Tenon | 8 |
| | |

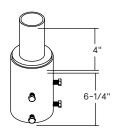
Site & Area

Ordering Guide example: SBRKT-ETR-L1-4-R4-BK

| Bracket Material SBRKT | Bracket Type | Configuration and Tenon Length (in inches) | Mounting (to pole) | Finish (gloss) |
|-------------------------|----------------------------|--|--|---|
| SBRKT Steel Bracket | ETR External Tenon Reducer | L1-4 Single | R3 3" Round Pole R4 4" Round Pole | BZ Bronze BK Black |
| | ITA Internal Tenon Adapter | L1-5 Single | SQ4 4" Square Pole SQ5 5" Square Pole SQ6 6" Square Pole | MH White MG Medium Grey DG Dark Grey* GV Galvanized |

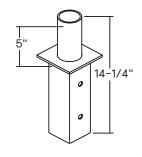
Brackets are manufactured using 2" pipe, resulting in luminaire mounts equal to 2-3/8" OD x minimum 4" length tenons.

^{*} Dark Grey finish is similar to Bronze on these bracket products.



Single (ETR-L1-4)

| Bracket Weight (lbs.) | 9 |
|---------------------------|------|
| Bracket EPA | 0.4 |
| Max Load per Tenon (lbs.) | 400 |
| Max EPA Load per Tenon | 26.3 |
| | |



Single (ITA-L1-4)

| Bracket Weight (lbs.) | 14 |
|---------------------------|------|
| Bracket EPA | 0.4 |
| Max Load per Tenon (lbs.) | 400 |
| Max EPA Load per Tenon | 21.9 |

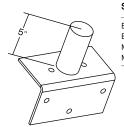
Ordering Guide

example: SBRKT-STN-L1-10-SQ4-BZ

| SBRKT | Bracket Type | Configuration and Spacing (in inches) | Mounting (to pole) | Finish (gloss) |
|---------------------|---------------------------------------|---------------------------------------|--------------------------------|--|
| SBRKT Steel Bracket | PTN Parapet Tenon VTN Vertical Tenon | L1-5 Single L1-6 Single | WA Wall Mount WA Wall Mount | BZ Bronze BK Black WH White |
| | STN Side Tenon | L1-10 Single | SQ4 4" (or larger) Square Pole | MG Medium Grey DG Dark Grey* GV Galvanized |

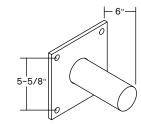
Note: Bracket to luminaire tenon is 2-3/8" OD x minimum 4" length.

^{*} Dark Grey finish is similar to Bronze on these bracket products.



Single (PTN-L1-5)

| Bracket Weight (lbs.) | 4 |
|---------------------------|-----|
| Bracket EPA | 0.1 |
| Max Load per Tenon (lbs.) | 85 |
| Max EPA Load per Tenon | 5.7 |



Single (VTN-L1-6)

| Bracket Weight (lbs.) | 8 |
|---------------------------|-----|
| Bracket EPA | 0.2 |
| Max Load per Tenon (lbs.) | 85 |
| Max EPA Load per Tenon | 8 |

Single (STN-L1-10)

| | = ' | |
|---------------------------|---------------------------|------|
| | Bracket Weight (lbs.) | 5 |
| | Bracket EPA | 0.25 |
| | Max Load per Tenon (lbs.) | 85 |
| 10.1 ₄ , | Max EPA Load per Tenon | 8 |
| | | |
| | | |
| | | |
| 3-3/16" | | |
| | | |
| $\bigvee \bigvee \bigvee$ |) | |

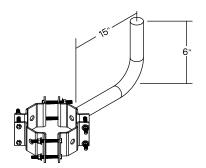
Site & Area

Ordering Guide

example: SBRKT-WRP-L2-10/13D-WP-GV

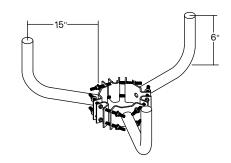
| Bracket Material SBRKT | Bracket Type WRP | Configuration and Pole Diameter (in inches) | Mounting (to pole) WP | Finish (gloss) |
|-------------------------|------------------|---|-----------------------|--|
| SBRKT Steel Bracket | WRP Wrap Around | L1-7/10D Single 7-10" L1-10/13D Single 10-13" L2-7/10D Twin Linear 7-10" L2-10/13D Twin Linear 10-13" S3-7/10D Triple Spider 7-10" S3-10/13D Triple Spider 10-13" S4-7/10D Quad Spider 7-10" S4-10/13D Quad Spider 10-13" | WP Wood Pole | BZ Bronze BK Black WH White MG Medium Grey DG Dark Grey* GV Galvanized |

 $Brackets \ are \ manufactured \ using \ 2" \ pipe, \ resulting \ in \ luminaire \ mounts \ equal \ to \ 2-3/8" \ OD \ x \ minimum \ 4" \ length \ tenons..$



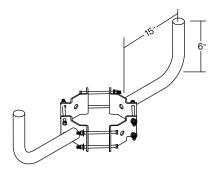
Single (L1-x/xD)

| Bracket Weight (lbs.) | 21 |
|---------------------------|-----|
| Bracket EPA | 0.8 |
| Max Load per Tenon (lbs.) | 85 |
| Max EPA Load per Tenon | 8 |
| | |



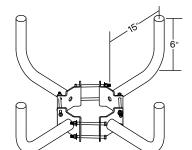
Triple Spider (S3-x/xD)

| Bracket Weight (lbs.) | 35 |
|---------------------------|----|
| Bracket EPA | 2 |
| Max Load per Tenon (lbs.) | 85 |
| Max EPA Load per Tenon | 8 |



Twin Linear (L2-x/xD)

| Bracket Weight (lbs.) | 28 |
|---------------------------|-----|
| Bracket EPA | 1.2 |
| Max Load per Tenon (lbs.) | 85 |
| Max EPA Load per Tenon | 8 |



Quad Spider (S4-x/xD)

| Bracket Weight (lbs.) | 43 |
|---------------------------|-----|
| Bracket EPA | 3.3 |
| Max Load per Tenon (lbs.) | 85 |
| Max EPA Load per Tenon | 8 |

 $^{^{\}star}$ Dark Grey finish is similar to Bronze on these bracket products.

Site & Area

Gardco Bracket Specifications

General

All bracket arms listed here are fabricated from 2" schedule 40 pipe resulting in 2-3/8" OD tenon connects unless otherwise noted. Alternatives both for the bracket pipe, and the slip fitter or mount to the pole tenon are available upon request.

Finish

Brackets are available with Gardco's standard color finishes in a gloss sheen – Black, White, Bronze, Dark Grey, Medium Grey, optional Galvanized finish, and custom colors also available upon request. The hue of the Dark Grey finish may vary slightly when compared to Gardco poles and luminaires specified with the same DG finish.

Maximum Weight Load

The maximum tenon loading is calculated for weights based on a 100 MPH wind with a 3 second gust per 2009 AASHTO LTS-5 located 30' above grade (maximum 70' mounting height). When loading requirements exceed these limits, contact factory. Total combined weight and EPA of brackets, luminaires, and accessories must not exceed that allowed on the pole ordered.

Luminaire Clearance Considerations

Adjacent tenon spacing and fixture dimensions must be compared for proper clearance between luminaires.

Design Considerations

Poles and brackets installed in areas of known abnormal conditions may require special consideration. For example: coastal areas, airports and areas of special winds. Poles are designed for ground mounted applications. Poles and brackets mounted on structures (such as buildings and bridges) may also necessitate special consideration requiring Gardco's recommendation. Height correction factors and drag coefficient are applied to the entire structure. An appropriate safety factor is maintained based on the minimum yield strength of the material incorporated in the pole.

Warning

This design information is intended as a general guideline only. The customer is solely responsible for proper selection of pole, bracket, luminaire, accessory, and foundation under the given site conditions and intended usage. The addition of any items to the pole, in addition to the luminaire, will dramatically impact the EPA load on that pole. It is strongly recommended that a qualified professional be consulted to analyze the loads given the user's specific needs to ensure proper selection of the pole, luminaire, accessories, and foundation. Gardco assumes no responsibility for such proper analysis or product selections. Failure to ensure proper site analysis, pole selection, loads and installation can result in pole and/or bracket failure, leading to serious injury or property damage.

Warranty

Gardco brackets are covered by a 1-year structural and finish warranty. For more information see signify.com/warranties



© 2022 Signify Holding. All rights reserved. The information provided herein is subject to change, without notice. Signify does not give any representation or warranty as to the accuracy or completeness of the information included herein and shall not be liable for any action in reliance thereon. The information presented in this document is not intended as any commercial offer and does not form part of any quotation or contract, unless otherwise agreed by Signify.

Signify North America Corporation 400 Crossing Blvd, Suite 600 Bridgewater, NJ 08807 Telephone: 855-486-2216 Signify Canada Ltd. 281 Hillmount Road, Markham, ON, Canada L6C 2S3 Telephone: 800-668-9008

All trademarks are owned by Signify Holding or their respective owners.