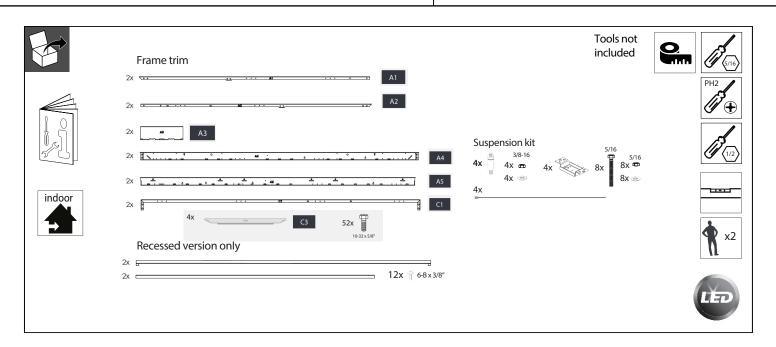


by (s) ignify

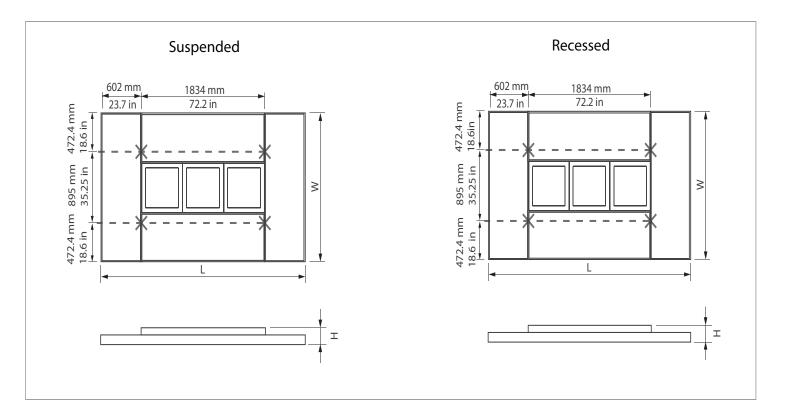
## **Mounting Instructions**

Large frame

NatureConnect



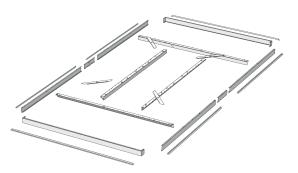
	Suspended version dimensions LxWxH		Recessed version dimensions LxWxH
Largeframe	3037x1838x141 mm	131 Kg (including luminaires)	3077x1878x141 mm
	119.57x 72.36x 5.55 in	290 Lb (including luminaires)	121.14x 73.93x 5.55 in



## Suspended

## Recessed





For more detailed mounting instruction, please consult your Signify representative for the NatureConnect system installation manual.



- $^{\bullet}$  During installation or maintaining the luminaire please use gloves to avoid spots on the cover.
- To remove dust and spots use the following:
  - Dust: use micro fiber cloths only
  - Fingerprints, etc.: use a cleaner for synthetic materials with antistatic properties.