



SFC/SFCR Canopy/Ceiling





SFC canopy/ceiling luminaire

# **Architecturally cohesive**

Gardco SlenderForm LED luminaires provide a complete set of LED solutions for every site lighting desire and need. Defined by its high performance, sleek low profile design and rugged construction, whether used under outdoor canopies, on exterior ceilings or in parking garages, the SlenderForm LED canopy luminaire brings exquisite style to an otherwise ordinary environment. Its slim profile and distinctive twin reveals allow the unit to effortlessly complement its surroundings. Utilizing the SlenderForm family, the entire look of the site can be integrated to provide an architecturally diverse yet unified appearance.

## **Benefits**

- · Provides precise illumination patterns to suit a wide range of architectural site lighting.
- Highly efficient IP66 optics are protected from the elements and ensure optimal photometric performance.
- Innovative thermal management system to maximize LED performance and life, and to extend component life.
- Tremendous opportunities for additional energy savings through the use of controls and motion sensors.

## SFC/SFCR SlenderForm

## Canopy/Ceiling



- Elegant architectural design accompanies family aesthetic.
- Multiple lumen packages with output of up to 14,696 lm.
- Type 2, 3, 4, and 5 optics available.
- Aluminum heat sink fins built into top of luminaire.

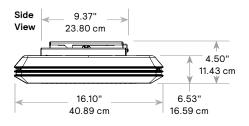
Ordering guide

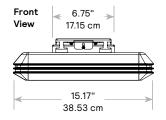
Example: SFC-DD-5W-48L-700-NW-G2-UNV-MGY

Luminaire		Controls		Distribution			LED Count		Drive Current	
SFC	SlenderForm	_	Standard Luminaire	3	Type III	48L	48 LEDs	250	250mA	
	Ceiling luminaire	DD	0-10V Dimming	5W	Type V, Wide Distribution			400	400mA	
SFCR	SlenderForm Ceiling luminaire (recessed mounting) <sup>1</sup>		external leads (controls by others) <sup>2,8</sup>	5R	Type V, Rectangular Distribution			550	550mA	
		MR	Motion Response <sup>3,5,8</sup>	CD	Concentrated Downlight			700 900	700mA 900mA⁵	

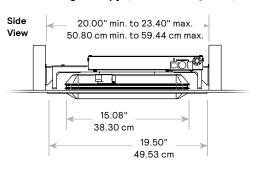
	LED Color - Generation	Volta	ge	Finish MG\		Opti	ons
	NW-G2 Neutral White 4000K, 70CRI Generation 2	120	120V	MGY	Medium Gray	F1	Single Fuse (120, 277, 347V) <sup>4.5</sup>
	<b>NW-G2</b> Warm White 3000K, 70CRI Generation 2	208	208V			F2	Double Fuse (208, 240, 277V) <sup>4,5</sup>
	CW-G2 Cool White 5000K, 70CRI Generation 2		240V			F3	Double Fuse (208, 240, 480V) <sup>4,5</sup>
			277V			DL	Canadian double pull
			347V				Diffusing Lens (reduces glare,
			480V				see lumen values chart)
			120-277V			PCB	Button Photocontrol <sup>3,4,5</sup>
		5.40	UNV 120-277V			вх	Bird Excluding Shroud <sup>5,6,7</sup>
						GL	Glass Lens assembly

### SFC ceiling/canopy (surface ceiling mount)





### SFCR ceiling/canopy (recessed ceiling mount)



© 2024 Signify Holding. All rights reserved. The information provided herein is subject to change, without notice. Signify does not give any representation or warranty as to the accuracy or completeness of the information included herein and shall not be liable for any action in reliance thereon. The information presented in this document is not intended as any commercial offer and does not form part of any quotation or contract, unless otherwise agreed by Signify.



Signify North America Corp. 400 Crossing Blvd, Suite 600 Bridgewater, NJ 08807 Telephone: 800-555-0050

Signify Canada Ltd. 281 Hillmount Road, Markham, ON, Canada L6C 2S3 Telephone: 800-668-9008

a (S)ignify business

All trademarks are owned by Signify Holding or their respective owners.