

Urban

SleekVision

VLC Post Top



SleekVision outdoor urban bollards feature ClearGuide, a revolutionary, vertically-oriented light engine designed to reduce pixelation and glare.

Project:		
Location:		
Cat.No:		
Type:		
Lamps:	Qty:	
Notes:		

Ordering guide

example: VLC-30L350NW-G1-ACDR-C-5-UNIV-DE25-TLRD5-PH8-GY3TX

Luminaire	LED Module	Board Generation	Globe Material	Globe Finish	Optical System	Voltage	Driver Options ²	Luminaire Options	Luminaire Accessories ⁶	Poles & Brackets	Finish
VLC		G1		С							
VLC¹ SleekVision Post Top	Type 3, 29 LEDs 29L350NW 29L530NW 29L530NW 29L820NW ² 29L350WW 29L530WW 29L700WW 29L820WW ² Type 5, 30 LEDs 30L350NW 30L530NW 30L700NW 30L820NW ² 30L350WW 30L700WW 30L820WW ²	G1 Gen 1	ACDR Acrylic Globe PC Poly- carbonate Globe	C	3 Type III	UNV 120-277 HVU 347-480	AST Adjustable Start Time CLO Constant Light Output DALI Digitally Adressable Lighting Interface Economy Profile DE25 DE50 DE75 Median Profile DM25 DM50 DM75 Safety Profile DS25 DS50 DS75 OTL Over The Life DMG O-10 Volt SRD Sensor ready driver, standard configuration ² SRD1 Sensor ready driver, atternate configuration ²	CAGE Decorative Cage and Brim HS³ House Side Shield OVR Dynadimmer Override Function SP2 Surge Protection, 20KV 20KA 120-277 TLRD5⁴ Dimming Receptacle (5 Pin) TLRD7⁴ Dimming Receptacle (7 Pin) TN3⁵ Fitter to fit over a 3" (76 mm) O.D. by 4" (102 mm) long tenon TN3.5⁵ Fitter to fit over a 3 1/2" (89 mm) O.D.by 4" (102 mm) long tenon	PH8 Photocell UNV (120-277) PH8/347 Photocell UNV (347) PH8/480 Photocell UNV (480) PH9 Shorting cap PHXL Extended Life UNV Photocell (120-277)	Consult Signify com/ outdoorluminaires for details and the complete line of Signify poles and brackets.	BEZTX Textured Midnight Blue BEGTX Textured Ocean Blue BESTX Textured Royal Blue BGZTX Textured Sandstone BKTX Textured Black BRTX Textured Blue Green GN6TX Textured Blue Green GN8TX Textured Borse GN8TX Textured Dark Forest Green GNTX Textured Dark Forest Green GNTX Textured Blue Green GRTX Textured Blue Green GRTX Textured Dark Forest Green GRTX Textured Blue GR Gray Sandtex GY3TX Textured Medium Grey NP Natural Aluminum RDZTX Textured Burgundy RD4TX Textured Scarlet TG Hammertone Gold TS Hammertone Silver
											WHTX Textured White

- 1. Luminaire always shipped with a dimmable 0-10V driver
- 2. 347-480V not available
- 3. HS only available with Type 3. Factory installed only.
- 4. Use of photoelectric cell or shorting cap is required to ensure proper illumination.
- $5.\ Not\ available\ with\ Motion\ Response.$
- 6. Luminaire option TLRD5 or TLRD7 is required with these accessories.



Urban Luminaire

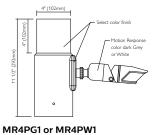
Ordering Guide (Accessories) - Motion Response*

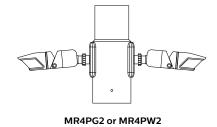
Must be ordered as a separate line item
*OVR option is required for Motion Response Accessory

Accessory	Voltage	Motion Response Module	Finish			
	120 277	MR4PG1 Single Grey	See ordering guide on page 1			
		MR4PG2 Double Grey				
		MR4PW1 Single White				
		MR4PW2 Double White				

Motion Response

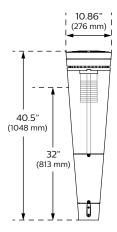
Tenon mount motion response provides 270° coverage on an adjustable knuckle. The coverage equals to up to 6 times the sensor height. It is an option offered jointly with the Dynadimmer OVR option, that can bring the light up to 100% when the motion response is triggered. It is available in a single or double mounting option. Finish options for the motion response device are white or dark gray. Finish options for the tenon must be specified to match the luminaire and pole. The tenon mount is fully rotatable 360°. This option is available for a 4" OD x 4" long tenon. See instruction sheet for time setting functionality (12 second to 16 minute turn off options) and for mounting instructions.





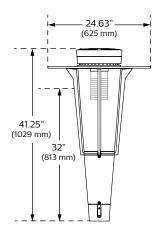
Dimensions

VLC



Weight: 37 lb. (16.8 kg) **EPA:** . 2.4 ft²

VLC-CAGE



Weight: 52 lb. (23.6 kg) **EPA:** 3.0 ft²

Urban Luminaire

Driver Option Details

Dynadimmer Profiles

Ordering Code	Scenario	Dimming Time	Dimming Level
DS25	Safety	4 hours	25% power dimming
DS50	Safety	4 hours	50% power dimming
DS75	Safety	4 hours	75% power dimming
DM25	Median	6 hours	25% power dimming
DM50	Median	6 hours	50% power dimming
DM75	Median	6 hours	75% power dimming
DE25	Economy	8 hours	25% power dimming
DE50	Economy	8 hours	50% power dimming
DE75	Economy	8 hours	75% power dimming
DCP	Programmable	Determined by user	Determined by user

CLO: Pre-set driver to manage the lumen depreciation by adjusting the power given to the LEDs offering the same lighting intensity during the entire lifespan of the LED module.

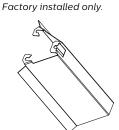
AST: Pre-set driver for progressive start-up of the LED module(s) to optimize energy management and enhance visual comfort at start-up.

OTL: Pre-set driver to signal end of life of the LED module(s) for better fixture management.

DALI: Pre-set driver compatible with the DALI control system.

Luminaire Options Details

HS House Side Shield



TN3: Fitter to fit over a 3" (76 mm) O.D. by 4" (102 mm) long tenon

TN3.5: Fitter to fit over a 3 1/2" (89 mm) O.D. by 4" (102 mm) long tenon



TLRD5

Receptacle with 5 pins allowing dimming, can be used with a twist-lock, photoelectric cell or a shorting cap.



TLRD7

Receptacle with 7 pins allowing dimming, can be used with a twist-lock, photoelectric cell or a shorting cap.



Luminaire Accessory Details

PH8, PH8/347, PH8/480 Twist-lock Photoelectric Cell.

рнуі

Extended life Photoelectric cell



PH9

Shorting cap, Twist-lock Type complete with receptacle.



Urban Luminaire

Predicted Lumen Depreciation Data

Predicted performance derived from LED manufacturer's data and engineering design estimates, based on IESNA LM-80 methodology. Actual experience may vary due to field application conditions. L_{70} is the predicted time when LED performance depreciates to 70% of initial lumen output. Calculated per IESNA TM21-11. Published L_{70} hours limited to 6 times actual LED test hours

Ambient Temperature °C	Driver mA	Calculated L ₇₀ Hours	L ₇₀ per TM-21	Lumen Maintenance % at 60,000 hrs
25°C	up to 820 mA	>100,000 hours	>60,000 hours	>96%

LED light engine technical information for SleekVision Post Top (VLC)

CCT = 4000K nominal (3985K +/- 275K), CRI = 70, System (LED + driver) rated life = 100,000 hrs1

LED Modulo	LED Typical delivered lumens	Typical system wattage			Typical S Current	_			LED current	HID ³ equivalent	Luminaire Efficacy Rating	BUG rating
Module		(W) ²	120V	208V	240V	277V	347V	480V	(mA)	equivalent	(Lm/W)	
VLC-29L350NW-G1-3	3460	33	0.28	0.17	0.16	0.15	0.11	0.09	350	70W	105	B1-U3-G2
VLC-30L350NW-G1-5	3986	35	0.30	0.18	0.17	0.16	0.11	0.09	350	70W	114	B2-U3-G2
VLC-29L530NW-G1-3	4928	49	0.42	0.25	0.22	0.20	0.15	0.13	530	100W	101	B1-U3-G3
VLC-30L530NW-G1-5	5740	51	0.43	0.26	0.23	0.21	0.16	0.13	530	100W	113	B3-U3-G2
VLC-29L700NW-G1-3	6202	65	0.55	0.32	0.28	0.25	0.20	0.15	700	100-150W	96	B2-U3-G3
VLC-30L700NW-G1-5	7187	67	0.57	0.33	0.29	0.26	0.20	0.16	700	100-150W	107	B3-U3-G3
VLC-29L820NW-G1-3	7086	76	0.65	0.39	0.35	0.31	0.23	0.17	820	150W	93	B2-U3-G3
VLC-30L820NW-G1-5	8152	80	0.68	0.40	0.36	0.32	0.23	0.18	820	150W	102	B3-U3-G3

$CCT = 3000 K \ nominal \ (3045 K \ +/-\ 175 K), \ CRI = 70, \ System \ (LED + driver) \ rated \ life = 100,000 \ hrs^{1}$

LED Module	Typical delivered		_ ·		Typical system wattage			Typical S Current				LED current	HID ³ equivalent	Luminaire Efficacy Rating	BUG rating
Module	lumens	(W) ²	120V	208V	240V	277V	347V	480V	(mA)	equivalent	(Lm/W)				
VLC-29L350WW-G1-3	3060	33	0.28	0.17	0.16	0.15	0.11	0.09	350	50-70W	93	B1-U3-G2			
VLC-30L350WW-G1-5	3391	35	0.30	0.18	0.17	0.16	0.11	0.09	350	50-70W	97	B2-U3-G2			
VLC-29L530WW-G1-3	4359	50	0.42	0.25	0.22	0.20	0.15	0.13	530	70W	87	B1-U3-G2			
VLC-30L530WW-G1-5	4883	52	0.43	0.26	0.23	0.21	0.16	0.13	530	70W	94	B3-U3-G2			
VLC-29L700WW-G1-3	5488	65	0.55	0.32	0.28	0.25	0.20	0.15	700	100W	84	B1-U3-G3			
VLC-30L700WW-G1-5	6114	68	0.57	0.33	0.29	0.26	0.20	0.16	700	100W	90	B3-U3-G3			
VLC-29L820WW-G1-3	6272	75	0.65	0.39	0.35	0.31	0.23	0.17	820	100-150W	84	B2-U3-G3			
VLC-30L820WW-G1-5	6935	80	0.68	0.40	0.36	0.32	0.23	0.18	820	100-150W	87	B3-U3-G3			

^{1.} L70 = 70,000 hrs (at ambient temperature = 25° C)

Note: Due to rapid and continuous advances in LED technology, LED luminaire data is subject to change without notice and at the discretion of Signify.

^{2.} System wattage includes the lamp and the LED driver

^{3.} Equivalence should always be confirmed by a photometric layout

Urban Luminaire

LED light engine technical information for SleekVision Post Top (VLC) with Cage option

CCT = 4000K nominal (3985K +/- 275K), CRI = 70, System (LED + driver) rated life = 100,000 hrs1

LED Module	Typical delivered	Typical system wattage			Typical Curren				LED current	HID ³	Luminaire Efficacy Rating	BUG rating
Module	lumens	lumens Wallage (W) ²		208V	240V	277V	347V	480V	(mA)	equivalent	(Lm/W)	rating
VLC-29L350NW-G1-3-Cage	3128	33	0.28	0.17	0.16	0.15	0.11	0.09	350	70W	95	B1-U3-G2
VLC-30L350NW-G1-5-Cage	3535	35	0.30	0.18	0.17	0.16	0.11	0.09	350	70W	101	B2-U3-G2
VLC-29L530NW-G1-3-Cage	4455	50	0.42	0.25	0.22	0.20	0.15	0.13	530	100W	89	B1-U3-G2
VLC-30L530NW-G1-5-Cage	5100	52	0.43	0.26	0.23	0.21	0.16	0.13	530	100W	98	B3-U3-G2
VLC-29L700NW-G1-3-Cage	5608	65	0.55	0.32	0.28	0.25	0.20	0.15	700	100-150W	86	B1-U3-G3
VLC-30L700NW-G1-5-Cage	6375	68	0.57	0.33	0.29	0.26	0.20	0.16	700	100-150W	94	B3-U3-G3
VLC-29L820NW-G1-3-Cage	6410	76	0.65	0.39	0.35	0.31	0.23	0.17	820	150W	84	B2-U3-G3
VLC-30L820NW-G1-5-Cage	7228	80	0.68	0.40	0.36	0.32	0.23	0.18	820	150W	90	B3-U3-G3

CCT = 3000K nominal (3045K +/- 175K) CRI = 70, System (LED + driver) rated life = 100,000 hrs1

LED Module	Typical delivered	Typical system			Typical Curren	_			LED current	HID ³ equivalent	Luminaire Efficacy Rating	BUG rating
Module	lumens	ns wattage (W) ²		208V	240V	277V	347V	480V	(mA)	equivalent	(Lm/W)	rating
VLC-29L350WW-G1-3-Cage	2755	33	0.28	0.17	0.16	0.15	0.11	0.09	350	50-70W	83	B1-U3-G2
VLC-30L350WW-G1-5-Cage	3007	35	0.30	0.18	0.17	0.16	0.11	0.09	350	50-70W	86	B2-U3-G2
VLC-29L530WW-G1-3-Cage	3923	50	0.42	0.25	0.22	0.20	0.15	0.13	530	70W	78	B1-U3-G2
VLC-30L530WW-G1-5-Cage	4335	52	0.43	0.26	0.23	0.21	0.16	0.13	530	70W	83	B3-U3-G2
VLC-29L700WW-G1-3-Cage	4939	65	0.55	0.32	0.28	0.25	0.20	0.15	700	100W	76	B1-U3-G2
VLC-30L700WW-G1-5-Cage	5426	68	0.57	0.33	0.29	0.26	0.20	0.16	700	100W	80	B3-U3-G3
VLC-29L820WW-G1-3-Cage	5644	76	0.65	0.39	0.35	0.31	0.23	0.17	820	100-150W	74	B1-U3-G3
VLC-30L820WW-G1-5-Cage	6147	80	0.68	0.40	0.36	0.32	0.23	0.18	820	100-150W	77	B3-U3-G3

- 1. L70 = 70,000 hrs (at ambient temperature = 25° C)
- 2. System wattage includes the lamp and the LED driver
- 3. Equivalence should always be confirmed by a photometric layout

Note: Due to rapid and continuous advances in LED technology, LED luminaire data is subject to change without notice and at the discretion of Signify.

Specifications

Hood

Made of 356 Aluminum alloy 0.188 (4.8mm) minimum thickness, mechanically assembled to the die cast aluminum heat sink.

Cage (optional)

In a round shape with 4 arms, upper and lower supporting disk welded together to a flat ring, this cage is made of cast 356 Aluminum alloy 0.250 (6.4mm) minimum thickness, mechanically assembled to the fitter. (flat ring mechanically assembled on site by others)

Light Engine

ClearGuide technology, use of a light guide to create a clear transparent visual appearance during the day while achieving comfortable uniform light at night. Composed of 4 main components: Heat Sink / LED Module / Optical System / Driver Electrical components are RoHS compliant, LEDs tested by ISO 17025 2005 accredited lab in accordance with IESNA LM 80 guidelines in compliance with EPA ENERGY STAR, extrapolations in accordance with IESNA TM 21. Metal core board ensures greater heat transfer and longer lifespan.

LED Module

Composed of 29 or 30 high performance white LEDs. Color temperature as per ANSI bin Neutral White, 4000 Kelvin nominal (3985K +/- 275K or 3710K to 4260K), CRI 70 Min. 75 Typical, Or color temperature as per ANSI bin Warm White, 3000 Kelvin nominal (3045K +/- 175K or 2870K to 3220K), CRI 70 Min. 75 Typical.

Heat Sink

Made of die cast A360.1 Aluminum alloy optimizing the LEDs efficiency and life. Mechanically assembled to the globe. Product does not use any cooling device with moving parts (only passive cooling device)

Globe (ACDR-C)

Made of one-piece seamless injected-molded clear impactresistant (DR) acrylic. The globe is assembled on the fitter.

Globe (PC

Made of one-piece seamless injected-molded clear polycarbonate. The globe is assembled on the fitter and is rated IP66.

Optical System

ClearGuide technology (Type III or Type V), IES type III-V (asymmetrical-symmetrical). Composed of high performance optical grade molded PMMA (polymethyl methacrylate) acrylic light guide with precision rings provides superior optical control to achieve desired distribution optimized to get maximum spacing and target lumens. Use of ClearGuide technology optics for optimal light distribution without direct view of the LED's. This system provides glare control, visual comfort, and facial recognition for safety and creates light designed for vertical uniform illumination of the environment. Performance shall be tested per LM 63, LM 79 and TM 15 (IESNA) certifying its photometric performance. Street side indicated.

Note: HS only available with Type 3. HS option is factory installed only.

Drive

UNV: High power factor >90%. Electronic driver, operating range 50/60 Hz. Auto adjusting universal voltage input from 120 to 277 VAC rated for both application line to line or line to neutral, Class I, THD <20%. Maximum ambient operating temperature from 40F (40C) to 130F (55C) degrees. Certified in compliance to UL1310 ctULus requirement. Dry and damp location. Assembled on a unitized removable tray with quick disconnect plug. Values based on 120 volt. Driver comes with dimming compatible 0-10 volts.

HVU: High power factor >95%. Electronic driver, operating range 50/60 Hz. Auto adjusting universal voltage input from 347 to 480 VAC rated for both application line to line or line to neutral, Class I, THD <15%. Maximum ambient operating temperature from 40F (40C) to 130F (55C) degrees. Certified in compliance to UL1310 cULus requirement. Dry and damp location. Assembled on a unitized removable tray with quick disconnect plug. Values based on 347 volt. Driver comes with dimming compatible 0 10 volts.

The current supplying the LEDs will be reduced by the driver if the driver experiences internal overheating as a protection to the LEDs and the electrical components. Output is protected from short circuits, voltage overload and current overload. Automatic recovery after correction. Standard built in driver surge protection of 2.5kV (min).

SRD: Sensor Ready Driver including SR communication (used for dimming and other functionalities), 24V auxiliary supply and a logical signal input (LSI) connected to the top NEMA twist lock receptacle.

SRD1: Sensor Ready Driver including SR communication (used for dimming and other functionalities) but with 24V auxiliary supply and a logical signal input (LSI) not connected to the top NEMA twist lock.

Urban Luminaire

Specifications (continued)

Surge Protection

Surge protector tested in accordance with ANSI/IEEE C62.45 per ANSI/IEEE C62.41.2 Scenario I Category C High Exposure 10kV/10kA waveforms for Line Ground, Line Neutral and Neutral Ground, and in accordance with U.S. DOE (Department of Energy) MSSLC (Municipal Solid State Street Lighting Consortium) model specification for LED roadway luminaires electrical immunity requirements for High Test Level 10kV / 10kA.

SP2 Option: Integral surge protector tested in accordance with ANSI/IEEE C62.45 per ANSI/IEEE C62.41.2 Scenario I Category C High Exposure with elevated 20kV/20kA waveforms for Line-Ground, Line-Neutral and Neutral-Ground, and in accordance with U.S. DOE (Department of Energy) MSSLC (Municipal Solid-State Street Lighting Consortium) model specification for LED roadway luminaires electrical immunity requirements for High Test Level 10kV / 10kA.

Fitter

Made of die cast A360.1 Aluminum alloy 0.110 (2.8mm) minimum thickness, the fitter rated IP66 is complete with a door giving easy access to the driver. Comes with an easy self-adjusting system with two 2 set screws 3/8 16 UNC for ease of maintenance and installation. Removal of door not required to install luminaire. Fits on a 4"(102mm) outside diameter by 4"(102mm) long tenon.

Wiring

Gauge (#14) TEW/AWM 1015 or 1230 wires, 6" (152mm) minimum exceeding from luminaire.

Hardware

All exposed screws shall be complete with Ceramic primer seal base-coat to reduce seizing of the parts and offers a high resistance to corrosion. All seals and sealing devices are made and/or lined with EPDM and/or silicone and/or rubber

Luminaire Useful Life

Refer to IES files for energy consumption and delivered lumens for each option. Based on ISTMT in situ thermal testing in accordance with UL1598 and UL8750, System Reliability Tool, Advance data and Lumileds LM-80/TM-21 data, expected to reach 100,000 + hours with >L70 lumen maintenance @ 25°C. Luminaire Useful Life accounts for LED lumen maintenance AND all of these additional factors including: LED life, driver life, PCB substrate, solder joints, on/off cycles, burning hours and corrosion.

Entire luminaire is rated for operation in ambient temperature of -40° C / -40° F up to $+35^{\circ}$ C / $+95^{\circ}$ F

Finish

In accordance with the AAMA 2603 standard. Application of polyester powder coat paint (4 mils/100 microns) with \pm 1 mils/24 microns of tolerance. The Thermosetting resins provides a discoloration resistant finish in accordance with the ASTM D2244 standard, as well as luster retention in keeping with the ASTM D523 standard and humidity proof in accordance with the ASTM D2247 standard.

The surface treatment achieves a minimum of 2000 hours for salt spray resistant finish in accordance with testing performed and per ASTM B117 standard.

LED products manufacturing standard

The electronic components sensitive to electrostatic discharge (ESD) such as light emitting diodes (LEDs) are assembled in compliance with IEC61340 51 and ANSI/ESD S20.20 standards so as to eliminate ESD events that could decrease the useful life of the product.

Quality Control

The manufacturer must provide a written confirmation of its ISO 9001 2008 and ISO 14001 2004 International Quality Standards Certification.

Vibration Resistance

The VLC meets the ANSI C136.31 2001, American National Standard for Roadway Luminaire Vibration specifications for normal applications. (Tested for 1.5G over 100 000 cycles by an independent lab).

Certifications and Compliance

CSA, cULus Listed for Canada and USA



© 2020 Signify Holding. All rights reserved. The information provided herein is subject to change, without notice. Signify does not give any representation or warranty as to the accuracy or completeness of the information included herein and shall not be liable for any action in reliance thereon. The information presented in this document is not intended as any commercial offer and does not form part of any quotation or contract, unless otherwise agreed by Signify.

Signify North America Corporatio 200 Franklin Square Drive, Somerset, NJ 08873 Telephone 855-486-2216 Signify Canada Ltd. 281 Hillmount Road, Markham, ON, Canada L6C 2S3 Telephone 800-668-9008

All trademarks are owned by Signify Holding or their respective owners.