Stonco by (s) ignify

Site & Area

Area light

AL70/AL150

The Stonco Area light features energy saving LED technology ideal for pole mounted area lighting applications. The Area light is available with Type 3, 4 and 5 distributions in three lumen packages, providing up to 22,000 lumens.

Project:		
Location:		
Cat.No:		
Туре:		

1 ET

Ordering guide

Example: AL-150-NW-G2-AR-3-8-FAWS-TLRD3-BZ

Luminaire AL	Wattage	LED Color-Generation	Mounting AR	Distribution	Voltage 8	Dimming Controls FAWS	Controls	Electrical Controls	Finish BZ
AL Area Light	70 70W 150 150W	NW-G2 Neutral White, 4000K, 70 CRI, Gen. 2	AR ¹ Arm mounting	 Type 3 Type 4 Type 5 	8 120-277 Volts	FAWS Field Adjustable Wattage Selector	IMRI Bi-level motion response	TLRD3 Receptacle 3 Pin with shorting cap	BZ Bronze

1. Mounts to a square pole.

Accessories

AL-SF-G2-BZ Slip Fitter Mounting Accessory (Order separately, field installed)

AL-RP-G2-BZ Round Pole Adapter Accessory (Order separately, field installed)

Slip Fitter Mounting Accessory





AL70/AL150 LED Area light

Specifications

Housing

Aluminum die-cast housing with attachable arm, made of low copper die cast aluminum alloy for high resistance to corrosion. Luminaire housing is rated to IP65, tested in accordance to Section 9 of IEC 60598-1.

IP Rating

LED light engine rated IP66. Driver compartment rated to IP65.

Vibration Resistance

Luminaire is tested and rated 1.5G over 100,000 cycles conforming to standards set forth by ANSI C136.31-2010. Testing includes vibration to 1.5G acceleration in three axes, all performed on the same luminaire.

Electrical

Driver efficiency (>90% at full load). Available in 120-277V. IP66 compliant driver. RoHS compliant. Surge protector standard. 10KA per ANSI/IEEE C62.41.2. Each luminaire includes a 3-pin twist lock receptacle and shorting cap.

LED Board and Array

224 or 336 LEDs. Color temperature 4000K, +/-250K. Minimum CRI of 70. Metal core substrate.

Optical System

Type 3, 4, and 5 distributions available.

LED Thermal Management

The sleek profile with optimized surface area and minimum use of heat fines, allows the one piece housing to provide excellent convection heat transfer thermal management critical to long LED system life.

Twist Lock Receptacle

Twist Lock Receptacle with 3 pins can be used with a twistlock photoelectric cell or a shorting cap.

Dimming Control Options

Field Adjustable Wattage Selector (FAWS): Luminaire equipped with the ability to manually adjust the wattage in the field to reduce total luminaire lumen output and light levels. Comes pre-set to the highest position at the lumen output selected. Use chart below to estimate reduction in lumen output desired. Cannot be used with other control options or motion response.

FAWS Position	% of Typical Lumen Output	Wattage Output					
AL70							
1	100%	71W					
2	88%	63W					
3	78%	55W					
4	66%	46W					
	AL150						
1	100%	142W					
2	90%	126W					
3	81%	112W					
4	71%	96W					


Infrared Motion Response

Motion Response module is mounted integral to luminaire factory pre-programmed to 50% dimming. Motion Sensor is set/operates in the following fashion:

The motion sensor is set to a constant 50%. When motion is detected by the PIR sensor, the luminaire returns to full power/light output. Dimming on low is factory set to 50% with 5 minutes default in "full power" prior to dimming back to low. When no motion is detected for 5 minutes, the motion response system reduces the wattage by 50%, to 50% of the normal constant wattage reducing the light level. NOTE: Daylight sensing is not activated with this sensor. See chart for approximate detection patterns.



1.3





rage

Standard luminaire arm mounts to square poles.

Energy Saving Benefits

System efficacy up to 172lms/W with significant energy savings over Pulse Start Metal Halide luminaires.

Listings

Mounting

UL/cUL listed to the UL 1598 standard, suitable for Wet Locations. Suitable for use in ambient from -40° to 40°C (-40° to 104°F).

All product configurations are DesignLights Consortium® qualified.

Finish

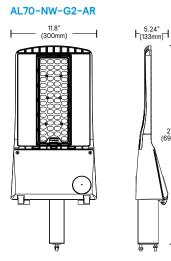
Each luminaire receives a fade and abrasion resistant, electrostatically applied, thermally cured, triglycidal isocyanurate (TGIC) textured polyester powdercoat finish. Standard color is bronze (BZ).

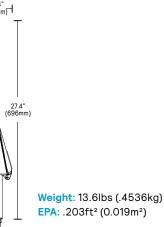
Limited Warranty

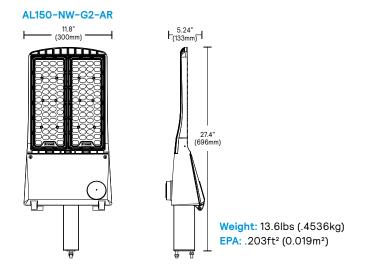
Luminaires, LED arrays, and drivers are all covered by a 5-year limited warranty. See <u>signify.com/</u> <u>warranties</u> for details.

AL70/AL150 LED Area light

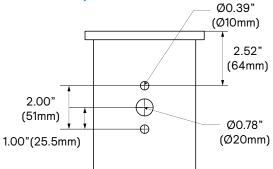
Dimensions







Pole Drill Template



LED Wattage and Lumen Values

		LED		A	Туре З			Туре 4			Туре 5		
Ordering Code	Total LEDs	Current (mA)	Color Temp.	Average System Watts	Lumen Output	BUG Rating	Efficacy (LPW)	Lumen Output	BUG Rating	Efficacy (LPW)	Lumen Output	BUG Rating	Efficacy (LPW)
AL70-NW-G2-AR-x	224	394	4000	46	7609	B2-U0-G2	164	7968	B2-U0-G2	172	7772	B2-U0-G1	168
AL70-NW-G2-AR-x	224	463	4000	55	8919	B2-U0-G2	162	9340	B2-U0-G2	169	9110	B3-U0-G1	165
AL70-NW-G2-AR-x	224	528	4000	63	10118	B2-U0-G2	161	10596	B2-U0-G2	169	10334	B3-U0-G1	165
AL70-NW-G2-AR-x	224	604	4000	71	11451	B3-U0-G3	161	11991	B3-U0-G2	168	11696	B3-U0-G1	164
AL150-NW-G2-AR-x	336	926	4000	96	15234	B3-U0-G3	159	15953	B3-U0-G3	166	15560	B3-U0-G1	162
AL150-NW-G2-AR-x	336	1078	4000	112	17500	B3-U0-G3	157	18325	B3-U0-G3	164	17874	B4-U0-G2	160
AL150-NW-G2-AR-x	336	1202	4000	126	19387	B3-U0-G3	154	20301	B3-U0-G3	162	19801	B4-U0-G2	158
AL150-NW-G2-AR-x	336	1359	4000	142	21572	B3-U0-G3	152	22590	B3-U0-G3	159	22033	B4-U0-G2	155

Values from photometric tests performed in accordance with IESNA LM-79 and are representative of the configurations shown.

Actual performance may vary due to installation and environmental variables, LED and driver tolerances, and field measurement considerations. It is highly recommended to confirm performance with a photometric layout.

NOTE: Some data may be scaled based on tests of similar (but not identical) luminaires. Contact factory for configurations not shown.

FAWS allows the customer to adjust the lumen output and wattage to meet their application requirements

AL70/AL150 LED Area light

Predicted Lumen Depreciation Data

Predicted performance derived from LED manufacturer's data and engineering design estimates, based on IESNA LM-80 methodology. Actual experience may vary due to field application conditions. L₇₀ is the predicted time when LED performance depreciates to 70% of initial lumen output. Calculated per IESNA TM 21-11. Published L₇₀ hours limited to 6 times actual LED test hours.

Ambient Temp °C	°C LED Current System Cu		Calculated L ₇₀ hrs ^{1,2}	L ₇₀ per TM21 ^{2,3}	Lumen Maintenance @ 50,000 hrs		
25 °C	40mA	1359mA	>100,000	>54,000	94%		

1. Predicted performance derived from LED manufacturer's data and engineering design estimates, based on IESNA LM-80 methodology. Actual experience may vary due to field application conditions.

2. $\rm \ L_{_{70}}$ is the predicted time when LED performance depreciates to 70% of initial lumen output.

3. Calculated per IESNA TM 21-11. Published $\rm L_{_{70}}$ hours limited to 6 times actual LED test hours.

Signify

© 2023 Signify Holding. All rights reserved. The information provided herein is subject to change, without notice. Signify does not give any representation or warranty as to the accuracy or completeness of the information included herein and shall not be liable for any action in reliance thereon. The information presented in this document is not intended as any commercial offer and does not form part of any quotation or contract, unless otherwise agreed by Signify. Signify North America Corporation 400 Crossing Blvd, Suite 600 Bridgewater, NJ 08807 Telephone: 855-486-2216 Signify Canada Ltd. 281 Hillmount Road, Markham, ON, Canada L6C 2S3 Telephone: 800-668-9<u>008</u>

All trademarks are owned by Signify Holding or their respective owner