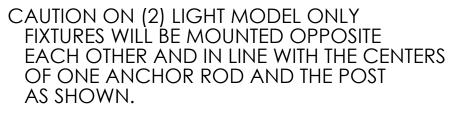
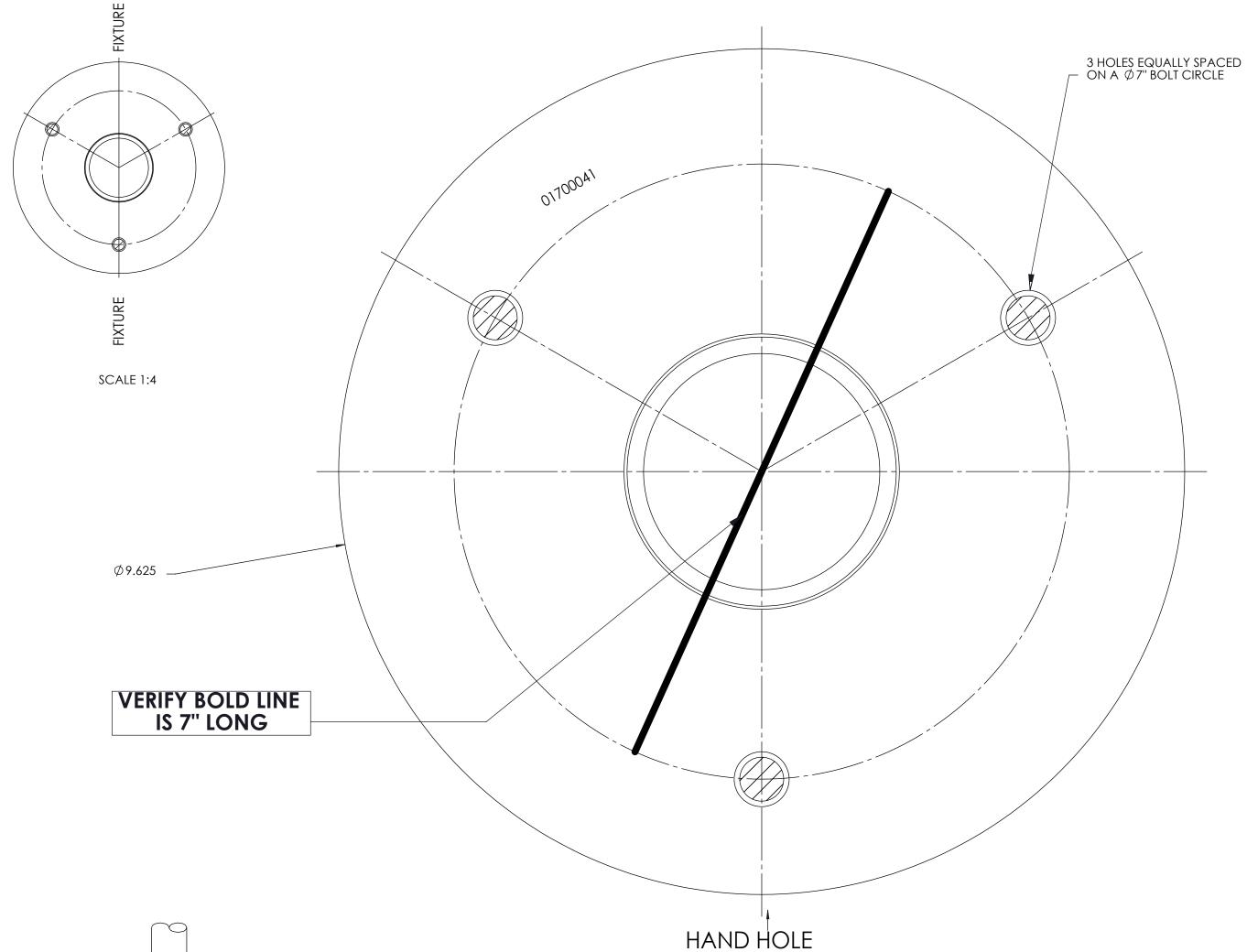
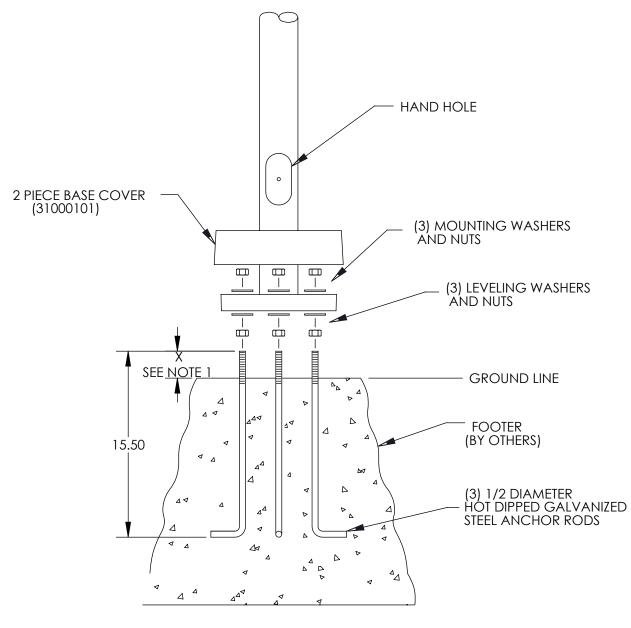
## ATTENTION:



## STREET SIDE





SCALE 1:8

HOUSE SIDE

NOTES:

1. STRONGLY RECOMMENDED TO USE LEVELING NUTS TO MOUNT THE POST BASE. IF FOUNDATION IS NOT LEVEL, INCREASE "X" DIMENSION ACCORDINGLY WHEN USING LEVELING NUTS WITH WASHERS.

 $X = 2 \frac{1}{2}$ " MINIMUM WITH LEVELING NUTS  $X = 2 \frac{3}{4}$ " MINIMUM WITHOUT LEVELING NUTS

2. IF USING GROUTING TO CONCEAL GAP BETWEEN BASE AND FOUNDATION, ALLOW FOR WATER DRAINAGE.

(s) ignify	CONFIDENTIAL: This drawing is confict to Signify Holdings and may not be rein part without the express written con Holdings. © 2018 Signify Holdings.			eproduced in whole or onsent of Signify		TITLE: TEMP,AR,150
	All rights reserved.		DRW SIZE: C			
UNLESS OTHERWISE SPECIFIED: *ALL DIMENSIONS ARE IN INCHES.	DRAWN BY: (	C. CARR	DAT	E: 4/9	/99	MATERIAL: 17 X 22 WHITE BOND PAPER,
*ALL THREADS ARE UNC-2B OR UNF-2B AFTER COATING.	CHECKED BY: B. DORON		DATE: 8/4/09		/09	
*ALL THREADS ARE TO BE VERIFIED WITH A THREAD GAGE.	APPR BY: E. H	ADDAD	DAT	E: 4/9	/99	
* DO NOT SCALE THIS DRAWING *	EF-04-01-11 Rev.09	SCALE 1	:1	SHEET 1 OF	1	PART NO: T01700041