


Industrial

FBX high bay





Enjoy flexibility and savings along with quality illumination

Enjoy flexibility and savings along with quality illumination

The Day-Brite / CFI FBX LED high bay is a compact and economical luminaire utilizing the latest in LED technology.

With several lumen packages and optical distribution patterns available, the FBX offers exceptional lighting in mid to high ceiling applications. Save energy without straining your project budget or sacrificing your light output.



2' FBX

The 2' FBX is available in both extruded and sheet metal construction (sheet metal shown in photos). It is also available in both narrow (14.75") and wide (24") housings to allow a variety of lumen packages.





4' FBX

The extruded construction of the 4' FBX provides better heat dissipation for higher ambient applications. Available in wide housing only, this luminaire is suitable for high lumen applications.



1

Gain versatility without sacrificing continuity

For maximum versatility, the FBX features 7 lumen packages with efficacies up to 146 LPW, along with multiple optical configurations and lens options.

Its modular design provides the flexibility of different outputs and multiple distributions, all from the same basic luminaire construction, allowing you to choose just the right solution for each space within your application, while maintaining fixture continuity.



FBX with Clear Acrylic Lens (LCA) option



FBX general distribution (no optics)



FBX with Frosted Acrylic Lens (LFA) option

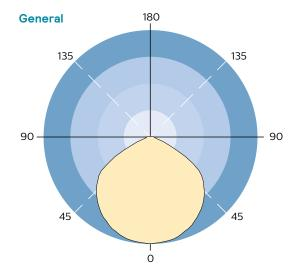


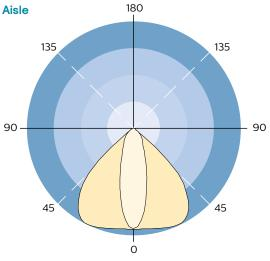
FBX with optics (Narrow, Medium, Wide, or Aisle)

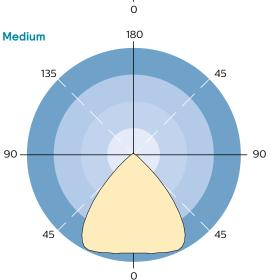
Choose your optical distribution

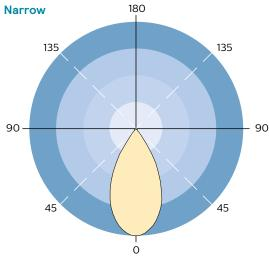
Each optic is designed for a specific purpose.

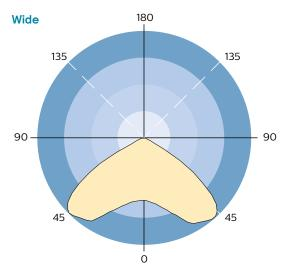
The general distribution allows a wash of light in any application. The aisle beam has an asymmetric distribution for aisle or rack areas. The narrow beam allows focused light in higher ceiling areas. The medium beam is tailored for mid mounting heights. The wide beam is perfect for low bay areas or locations with wider fixture spacing.











Explore your options

This comprehensive LED high bay family is ideal for illuminating warehouses, industrial areas, big box retail settings, along with many other applications.


A variety of mounting options are available, including chain, pendant, and cable. Dimming drivers are standard, and motion detectors are optional to give complete control over energy savings. Wire guards are also available.



Pendant Hanger

FBX-PENHGR Pendant hanger

(not available for 36,000 or 45,000 lumen versions)



Chain Kit

FBX CHAIN KIT 54" Chains and V brackets



Cable Kit

FBX-GRIP5 5' Cables and V brackets
FBX-GRIP10 10' Cables and V brackets



Wire Guards

WG-FBX-2N Wire guard for 8,000 and 12,000 lumen versions
WG-FBX-2W Wire guard for 16,000, 20,000, and 24,000 lumen versions
WG-FBX-4 Wire guard for 36,000 and 45,000 lumen versions

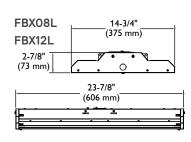


Emergency Option

EMLED Emergency battery (40°C max)

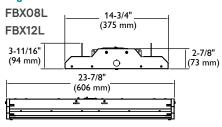
EMLEDC Emergency battery cold temp (40°C max)

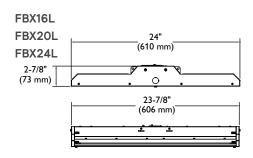
Select your luminaire

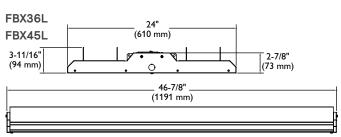


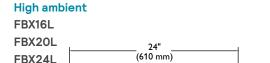
Ordering guide

High ambient









3-11/16"

(94 mm)

Example: FBX24LL40-UNV

Color Distribution Options Family Lumen Package Source Voltage Temperature FBX L FBX **08L** 8,000 nominal L LED 35 3500K **UNV** Universal Blank General WP63 Wired 6' 16/3 Cord & NEMA Twist lock plug WC6 Wired 6' 16/3 Cord delivered lumens (CRI 80) Distribution voltage 12L 12.000 nominal 4000K 120-277V Narrow WP6D3 Wired 6' 16/3 Cord & NEMA Twist lock plug delivered lumens (CRI 80) 120 120V М Medium for line voltage and wired 6' purple and gray leads 16L 16 000 nominal 50 208 2081/ w Wide w/disconnect plug for dimming control 5000K delivered lumens (CRI 80) 240 240V Aisle WC6D Wired 6' 16/3 Cord for line voltage and **20L** 20.000 nominal 277V 277 wired 6' cord for dimming control MD360^{2,3} delivered lumens 347 347V 360° Motion detector (ON/OFF) 24,000 nominal 480 480V MD360D^{2,3} 360° Motion detector (ON/DIM) **EMLED** Emergency battery (0°C - 40°C) delivered lumens 36L 36,000 nominal EMLEDC² Emergency battery cold temp (-20°C - 40°C) 55² High ambient (55°C) delivered lumens 45L 45,000 nominal LCA Clear acrylic lens delivered lumens LFA Frosted acrylic lens LCR Clear ribbed lens LFR Frosted ribbed lens LCP Clear polycarbonate lens SP1 Optional 10KV surge protector GLR¹ Fusing, fast blow SWI⁴ SpaceWise wireless technology for integrated occupancy (50°C max.)4

Accessories (order separately)

Pendant hanger FBX-PENHGR (not available for 36,000 or 45,000 lm versions) **FBX CHAIN KIT** 54" chains & V brackets

FBX-GRIP5 5' cables & V brackets FBX-GRIP10 10' cables & V brackets

WG-FBX-2N Wire guard for 8,000 and 12,000 lumen

versions

Wire guard for 16,000, 20,000, and WG-FBX-2W

24.000 lumen versions

WG-FRX-4 Wire guard for 36,000 and 45,000 lumen

See spec sheet for more accessories

General Notes

All options factory installed. All accessories are field installed. DLC Listing for most variations. Please check the DLC Qualified Products List to confirm (www.designlights.org/QPL).

Many luminaire components, such as reflectors, refractors, lenses, sockets, lampholders, and LEDs are made from various types of plastics which can be adversely affected by airborne contaminants. If sulfur based chemicals, petroleum based products, cleaning solutions, or other contaminants are expected in the intended area of use, consult factory for compatibility.

Wiring Notes

Standard cords have 3 wires. Consult factory for other cord options.

Footnotes

- 1. GLR fusing not available for 347V or 480V
- 2. Not available with SpaceWise (SWI) option
- 3. Must specify line voltage.
- 4. Must order SWZ-REMOTE SpaceWise handheld remote with each system order.



2-7/8"

(73 mm)



© 2019 Signify Holding. All rights reserved. The information provided herein is subject to change, without notice. Signify does not give any representation or warranty as to the accuracy or completeness of the information included herein and shall not be liable for any action in reliance thereon. The information presented in this document is not intended as any commercial offer and does not form part of any quotation or contract, unless otherwise agreed by Signify. All trademarks are owned by Signify Holding or their respective owners.

Signify North America Corporation 200 Franklin Square Drive, Somerset, NJ 08873

Signify Canada Ltd. 281 Hillmount Road, Markham, ON, Canada L6C 2S3 Telephone 800-668-9008